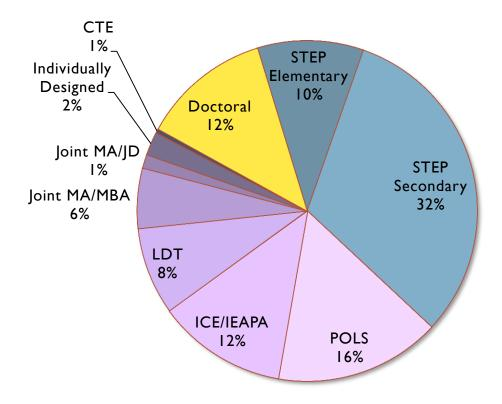
STANFORD GRADUATE SCHOOL OF EDUCATION Class of 2011 Annual Report

STANFORD EdCAREERS

edcareers.stanford.edu

In this report, the Stanford EdCareers Office presents placement information for Masters and PhD graduates nine months following graduation. The Class of 2011 included 228 students who graduated from the following MA and PhD programs. 88% of these graduates provided post-graduation placement information.¹ The data presented in this report are based on information provided by these respondents.



Program Profile of 2011 Graduates

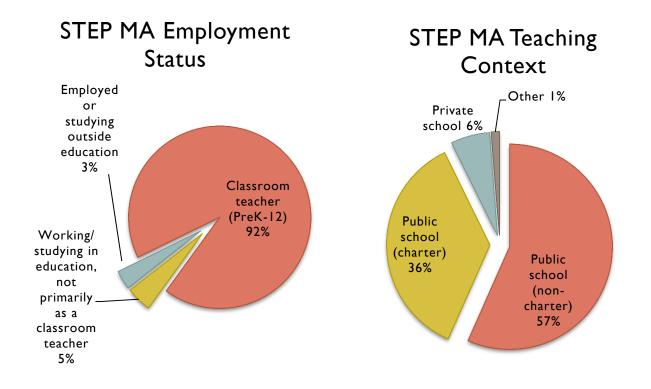
The Stanford Graduate School of Education Program abbreviations:

- Stanford Teacher Education Program (STEP MA)
- Policy, Organization and Leadership Studies (POLS MA)
- International Comparative Education (ICE MA)
- International Educational Administrative and Policy Analysis (IEAPA MA)
- Learning, Design and Technology (LDT MA)
- Curriculum and Teacher Education (CTE MA)

¹ Post-graduate placement information was reported by 95% of STEP MA graduates, 85% of MA graduates, and 75% of PhD graduates.

Stanford Teacher Education Program MA (STEP MA)

STEP, a nationally-renowned 12-month program, prepares future teachers at the elementary and secondary levels. An intensive, fulltime program, STEP leads to a Master of Arts in Education and California teaching credential. STEP Elementary graduates earn a California preliminary multiple subject teaching credential. STEP Secondary offers California preliminary single subject teaching credentials in the teaching of English, Mathematics, History/Social-Science, Science, and World Languages.



100% of the reporting 2011 STEP MA class were employed at the time of this survey.

- 57% teach at a public, non-charter school
- 92% are PreK-12 classroom teachers
- 97% work or study in education in some capacity

The following is a list of organizations where STEP alumni accepted teaching positions.

Hiring Organizations

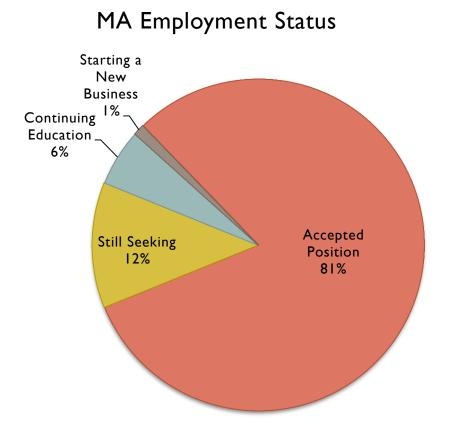
Acorn Woodland Elementary Albert Einstein Academy for Letters, Arts and Sciences Aspire College Academy **Baldwin Stocker Elementary** B. Franklin Intermediate School **Burlingame High School** Castillero Middle School Castro Mariano Elementary School Cupertino High School **Dixie Hollins High School** Downtown College Prep E.R. Taylor East Palo Alto Academy East Palo Alto Charter School Eastside Catholic High School El Cerrito High School Evanston Township High School **Everest Public High School** Excellence Girls Charter School Fremont High School Global Leadership Academy **Grassfield High School** Herbert Hoover High School Hillbrook School **Hillcrest Elementary**

Ida Jew Academies International School Mainfranken International School of Brussels James B. Davidson Middle School Janney Elementary School Juana Briones Elementary School Lakeview Charter High School Las Lomitas Elementary Leadership Public Schools, San Jose Leadership Public Schools, Hayward Life Academy High School of Health and Bioscience Longfellow Los Altos High School Lowell High School Loyola Elementary LPS Richmond Menlo-Atherton High School Miramonte High School **Mission High School** Monarch Academy Monta Vista High School Monument Lighthouse College **Preparatory Academy** Mountain View High School

Oakland International High School Palo Alto High School Pattonville High School PS7 Middle School Sacramento Charter High School Saint Ignatius College Prep San Benito High School San Francisco International High School San Jose High San Mateo High School Seaside High School Sequoia High School Summit Academy Summit Preparatory Charter High School Summit Public School, Tahoma Summit San Jose Troika Venetia Valley K-8 West Denver Preparatory Charter School, Federal Campus Wilcox High School William & Carol Ouchi High School Willow Glen High School Woodside

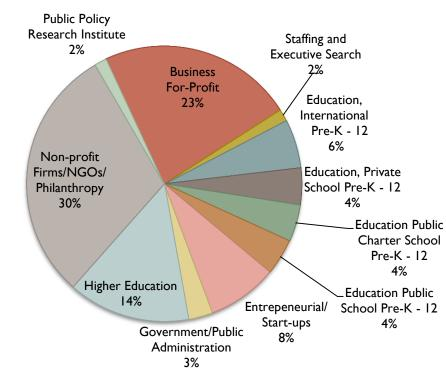
All Other MA Graduates

81% of the reporting graduating MA class were employed at the time of this survey.



- 86.3% of those who accepted a position, accepted full-time jobs
- 53% received two or more job offers
- 16.7% of those not seeking a job started their own businesses

MA graduates accepted positions in various industries, including domestic and international public, charter and private schools. The non-profit/philanthropy, business for-profit, and higher education industries² marked the largest sectors of employment for MA graduates.



MA Industry Overview

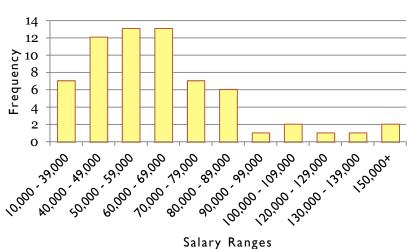
Interesting Observations

- 8% work at a start-up organization
- 18% work at a Pre-K-12 organization
- 23% work at a business/for-profit organization

² All higher education institutions (public, private, and non-profit) and research centers operating at these institutions are considered part of the higher education industry. Foundations, including those that receive funding from for-profit businesses, are categorized as part of the non-profit/philanthropic industry. Employers are categorized as entrepreneurial/start-ups if the organization selected this description for their Stanford Graduate School of Education Database profile.

73% of MA respondents provided salary information

- Mean salary range \$50,000 to \$59,000
- Median salary range \$60,000 to \$69,000
- Highest salary range \$150,000 or higher
- 40% of those reporting salaries received a bonus package (401k, signing bonus, stock or other)



65 different organizations hired the 70 Class of 2011 MA alumni who provided employer information. The following is a list of organizations where MA alumni accepted positions.

Hiring Organizations

2tor, Inc. Ada James Coaching AIR Animas High School **Aspire Public Schools Bezos Family Foundation Citizen Schools Common Sense Media Deloitte Consulting Due West Education** Ednovo **Education Elements Education Pioneers Empirical Education Inc.** Family Engagement Institute Galileo Learning LLC GiveWell Houghton Mifflin Harcourt Institute for Knowledge Management in Education Institute of International Education Intel

K12, Inc. Kiettisack International School **KIPP Colorado Schools** LeapFrog Math inquiries Project Measuring Success Ministry of Education Singapore Mural Music & Arts Project (MMAP) National Association of the Deaf National Geographic Museum New Pathway Education and Technology Group New York University NORC at the University of Chicago **On-Ramps** OUSD, Elmhurst Community Prep Middle School Pacific Resources for Education and Learning Partners in School Innovation **Pivot Learning Partners RAND** Corporation **Rocketship Education** San Francisco Unified School District

MA Salaries

Autumn 2012

7

- St. Paul's Episcopal School Stanford d.school Stanford EPGY Online High School Stanford GSB, Center for Global Business and the Economy Stanford Student Enterprises The "Sant" School of Mongolia The Australian Centre for Social Innovation The Carroll School The College Board The Field School The High School Affiliated to Renmin University of China
- UC Student Association UCSF Global Health Sciences University of California, Berkeley University of California, San Francisco University of Washington US Court of Appeals Visions Service Adventures Westward Leaning WhaleShark Media Woodbine Development Corporation World Bank

MA Job Titles

- 5th Grade Teacher Administrative Associate Associate Director of Student Activities Associate Producer **Chief Operating Officer Content Specialist** Counselor **Curriculum Developer Design and Education Fellow** Designer **Director of Academic Projects Director of Achievement Education Program Analyst Executive Director Exhibits Development Specialist** Graduate Education Accreditation Analyst History Through Hip Hop Program Director **Humanities Teacher** Learning Commons Director Managing Director
- Math Curriculum Writer Math Education Research Consultant Math Teacher Principal Product Development/Design Program Leader **Radical Redesign Team Research Associate Research Manager** School Innovation Partner School Partnerships Manager Senior Consultant Senior EDU Consultant Senior Head, Media Design & Technologies Senior Manager, Digital Learning Skadden Fellow/Staff Attorney Statistical and Policy Analyst Survey Specialist Teacher on Special Assignment, Dean of 8th grade **Technology Director UX** Designer

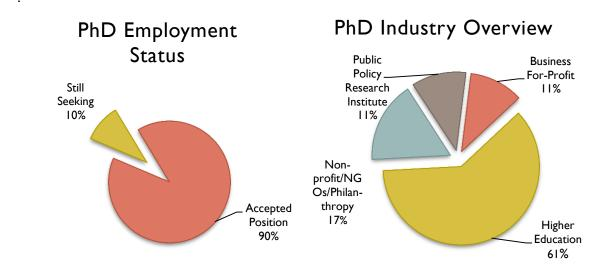
During the 2010-2011 academic year, 62.2% of MA graduates completed at least one internship; 30% of the MA graduates who interned, completed two or more internships.

Internship Organizations

Adobe AIR Asia Society of Northern California **Aspire Public Schools Building Futures Now Center for Education Policy Analysis Charlotte Mecklenburg Schools Citizen Schools** ClassWish **Digital Humanities Lab** East Palo Alto Academy High School Edmodo **Education Pioneers - Families Empowered** Exploratorium Family Math Project at Stanford **Fundación IDEA Global China Connection** Google/YouTube Imagineerz Learning John W. Gardner Center Junyo **KIPP Heartwood Academy** Launchpad Toys Leadership Public Schools LeapFrog Monitor Group **Overseas Resource Center** P^5 Project Based Labs Palo Alto Junior Museum & Zoo **Professor Paulo Blikstein** Peninsula Bridge PLATO

QuestBridge Redwood City 2020 Rocketship Education Room to Read San Francisco Unified School District (SFUSD) School of One **School Wise Press** Seneca Center SFUSD Student Support Services SG Private Wealth Advisors Sifteo Stanford Computer Science Department Stanford d.school Stanford d.school & Liberation Technologies Program Stanford Graduate School of Business Stanford Libraries Stanford PBL Lab Stanford Office of Government and Community Relations Stanford Office of Institutional Research Stanford Office of Judicial Affairs Stanford Student Activities and Leadership Stanford Vice Provost of Undergraduate Education Student/Partner Alliance Summit Public Schools Teach for America, Education Pioneers Togetherville, Inc. **Transformative Learning Technologies Lab** WestEd Zoodles

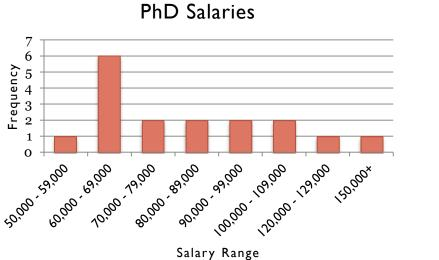
PhD Graduates



90% of PhD graduates were employed at the time of this survey.

- 88.9% of those who accepted a position received a full-time post
- 5.6% received post-doctoral fellowships
- Over 50% work in academia or higher education administration

81% percent of PhD respondents provided salary information.



- Mean salary range \$80,000 to \$89,000
- Median salary range \$70,000 to \$79,000

Organizations that hired Class of 2011 PhDs included 10 domestic and international universities. The following is a list of hiring organizations and job titles for these PhD graduates.

Hiring Organizations

Carnegie Foundation for the Advancement of Teaching Harvard University Intuit Loyola Marymount University MDRC New York University Pearson Education, Inc. Purdue University SRI International Stanford Graduate School of Education Universidad de los Andes-Bogotá, Colombia University of Pennsylvania University of Texas Austin University of Utah University of Virginia School of Education WestEd

PhD Job Titles

Assistant Professor Assistant Professor of Education Assistant Professor of Psychology Design Strategist Director & Lecturer Faculty Fellow Faculty of Arts and Sciences Post-Doctoral Fellow in Biology Education Post-Doctoral Fellow in Technology and Education Professor Program Associate Regional Director of Capital Giving Research and Test Development Manager Research Associate Senior Managing Partner

Geographic Distribution of Employers

Alumni accepted positions in 16 U.S. states and 10 countries. The following is a list of locations where Class of 2011 alumni accepted post-graduate positions.

U.S. West:

Arcadia, CA Atherton, CA Berkeley, CA Burlingame, CA Daly City, CA Cupertino, CA East Palo Alto, CA El Cerrito, CA Emeryville, CA Glendale, CA Half Moon Bay, CA Hayward, CA Hollister, CA Los Angeles, CA Los Gatos, CA Menlo Park, CA Monterey, CA Mountain View, CA Oakland, CA Orinda, CA Palo Alto, CA Redwood City, CA Richmond, CA Sacramento, CA San Carlos, CA San Fernando, CA San Francisco, CA San Jose, CA San Mateo, CA San Rafael, CA Santa Clara, CA Santa Cruz, CA Santa Monica, CA Sunnyvale, CA Stanford, CA Woodside, CA Denver, CO Durango, CO Honolulu, HI Salt Lake City, UT Sammamish, WA Seattle, WA

International:

Adelaide, Australia Brussels, Belgium Beijing, China Shanghai, China Bogotá, Colombia Unterspiesheim, Germany Vietiane, Laos Ulaanbaatar, Mongolia Urubamba, Peru Singapore Bangkok, Thailand

U.S. Midwest:

Chicago, IL Evanston, IL Indianapolis, IN West Lafayette, IN Maryland Heights, MO Columbus, OH

U.S. Northeast:

Cambridge, MA Lincoln, MA Brooklyn, NY New York, NY Philadelphia, PA

U.S. South:

St. Petersburg, FL Washington, D.C. Austin, TX Houston, TX Charlottesville, VA Chesapeake, VA Herndon, VA